

Refrigeration





Want to see how these fridges will look in your kitchen?





Awarded CHOICE BEST BRAND FRIDGES 2021

Mitsubishi Electric has been awarded the CHOICE[®] Best Brand for Fridges 2021. CHOICE[®] judges its Best Brand awards based on performance, reliability, and customer satisfaction.

More than 50 popular fridges are rated by the CHOICE[®] experts on food freshness, temperature stability, 10-year running costs and reliability and Mitsubishi Electric were rated as the best performer for 2021.

Freshness that brings food to life

Mitsubishi Electric has been an integral part of Australian kitchens for more than 30 years, providing high-quality, innovative appliances that serve as fixtures in this important space.

We pride ourselves on understanding the Australian household and delivering products tailored to meet their needs.

MITSUBISHI ELECTRIC #worksforme

Designed specifically for those that care about preserving the quality and freshness of all kinds of food.

Refrigeration Range



Multi Drawer

WX Series	700 Litres
	470 Litres



French Door

LX Series	564 Litres
L4 Glass Series	635 Litres
	580 Litres





CGX Glass Series	450 Litres
CX Series	450 Litres



Top Mount

ER Series	505 Litres
	458 Litres



PREMIUM DESIGN THAT SAVES ON SPACE & ENERGY.





4.0 Star Energy Rating

The higher the energy rating, the lower the power consumption costs will be over time.



Premium Quality and Design

Unique LED Touch Screen panel and luxury glass door finish to complement most modern kitchens.



10 Year Compressor Warranty

Mitsubishi Electric Inverter refrigerators are backed by a comprehensive 5 year parts and labour warranty and a 10 year parts warranty on the Inverter compressor.

Refer to page 24 for details.





Smart Cube/VIP

Thanks to Vacuum Insulation Panel Technology, the WX series allow for maximising food storage space while maintaining a slim, sleek profile.



The unique Vacuum Insulation Panel (VIP) and Smart Cube technologies help maximise the WX Series capacity without enlarging its dimensions. The luxury glass door finish completes the modern design. The MR-WX700C features a 4.0 Star Energy Rating, which will assist in reducing power consumption costs over time.

Available in 700 and 470 litres catering for various kitchen sizes. The MR-WX470F is designed with a reduced height and width, to easily fit into a compact fridge cavity of 660mm width.

Dimensions

MR-WX700C

MR-WX470F

*MR-WX700C only

Dark

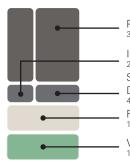
H 1821 x W 800 x D 748mm

H 1696 x W 650 x D 709mm

Mahogany*

TOTAL USABLE CAPACITY

700/470 LITRES



REFRIGERATOR 378/230 LITRES ICE DRAWER 25/23 LITRES SUPERCOOL FREEZING DRAWFR 45/30 LITRES FREEZER DRAWER 118/89 LITRES VEGETABLE DRAWER 134/98 LITRES

MR-WX700C / MR-WX470F FEATURES

- Multi Airflow System »
- Power Save Mode
- Temperature Sensors
- Smooth Case Roller
- 2 Adjustable Feet
- Separable Shelf (MR-WX700C)
- Two-Way Flexi Glass Shelf
- » Inverter Technology Quick Ice Making »
- » Sliding Top Tray
- » Completely Washable Water Supply Parts
- » Supercool Chilling Case
- » Multi Temperature Setting
- ECO Mode
- » Humidity Control
- Aluminium Tray
- Adjustable Door Pockets »
- Super Quiet Operation (15dBA)

Diamond

MR-WX700C

700 Litres

White

- » External Touch Control Panel
- » Clean Tray (MR-WX700C)



Argent

MR-WX470F

470 Litres

Silver

- 08 Refrigeration



Supercool Chilling Case

The Supercool chilling function is ideal for storing meat, fish, or other perishable food without freezing it. This provides the convenience of food ready to cook without the need to defrost it.

Automatic Ice Maker

There is no need for a separate plumbing connection. The removable water tank can be filled with water and all the parts are completely washable.





Vegetable Drawer

VitaLED lighting system slows down the wilting process, keeping fruit and vegetables crisper and fresher for longer. The vegetable drawer features a tray at the top which is ideal for storage and organisation of smaller items.

Clean Tray

The Clean Tray was designed to keep the vegetable drawer clean with an anti-bacterial hybrid nano coating. This Clean Tray prevents dirt from sticking to the tray and is removable for easy cleaning.

(MR-WX700C)



Supercool Freezing Drawer

The Supercool Freezing Drawer offers functionality in preserving food quality without losing moisture and taste. It has two main modes, Supercool Freezing and Hot Freezing.



Hot Freezing* The LED Sensor is designed to detect hot food and adjust the cold air flow directly onto the hot food. This saves time while also preserving the quality and freshness of the food.



Soft Freezing* Soft Freezing allows food to be frozen for up to three weeks in a 'soft' state. This means meat can be easily cut without thawing.



Supercool Freezing* Ensures food is frozen evenly, minimising cell destruction, preserving its freshness, texture and locking in maximum flavour.

*Please note these modes must be manually set in order to function.

MR-WX700C-BR





Refer to page 24*1

LX Series

The first thing you notice about the LX Series is its striking looks with toughened glass front panels, presenting a luxurious finish. French doors open up to reveal spacious wide shelving.

The French Door design delivers a wide internal space, perfect for large platters and ensuring maximum storage capacity.







LX Series FRENCH DOOR



Convenient features include separate vegetable and freezer drawers, an automatic ice maker that doesn't require plumbing and a Supercool chilling case for storing items at about -3°C to 0°C without freezing it.

TOTAL USABLE CAPACITY 564 LITRES REFRIGERATOR 319 LITRES VEGETABLE DRAWER 107 LITRES FREEZER DRAWER 138 LITRES

MR-LX564ER FEATURES

» 4.0 Energy Rating

- Inverter Technology »
- R600A Refrigerant »
- Multi Airflow System »
- Tempered Glass Shelves »
- Water Tank

- » Adjustable Pocket Wide Chilling Case
- (Upper case)
- VitaLED
- Smooth Case Roller
- Rapid Cooling
- Eco Mode

- » Power Saving Mode
- Glass Door »
- Large Capacity »
- Automatic Ice Maker
- » Door Alarm
- Egg Shelf



12 Refrigeration

Dimensions

MR-LX564ER

H 1798 x W 900 x D 735mm

ant k



Argent Silver

MR-LX564ER

564 Litres





MR-LX564ER-GSL

MR-LX564ER-GBK



Supercool Chilling Case

The Supercool chilling function is ideal for storing meat, fish, or other perishable food without freezing it. This provides the convenience of food ready to cook without the need to defrost it.



Automatic Ice Maker

There is no need for a separate plumbing connection. The removable water tank can be filled with water and the Ice Maker is ready to go!



Vegetable Drawer

A large drawer with a divider in between to store fruit and vegetables. A full-width tray at the top is ideal for storage and organisation of smaller and delicate items such as punnets of fruit.

Endless Intuitive Features


A unique LED control panel lights up with just a touch to provide access to all the settings.





Refer to page 24*1

L4 Glass Series FRENCH DOOR



Easy to use LED Touch Panel features three smart operation modes so that the refrigerator can perform optimally, in line with the user's needs.





L4 Glass Series FRENCH DOOR

The new L4 Glass Series is designed for larger living and now features an Automatic Ice Maker that doesn't require plumbing connection. The toughened glass front panels present a luxurious finish.

The L4 Mini Glass (580L) is designed with a reduced height, to easily fit into a French Door cavity with overhead cupboards. The easy-to-use LED Touch Panel features three smart operation modes so that the refrigerator can perform optimally, in line with the user's needs.



- 16 Refrigeration

Designed for larger living



Automatic Ice Maker

There is no need for a separate plumbing connection. The removable water tank can be filled with water and all the parts are completely washable.



Glass Door Finish

Toughened glass front panels present a luxurious finish that are easy to keep clean.



Touch Control Panel

Featuring three smart operation modes - including Eco Mode, an energy saving setting which automatically adjusts the temperature, and Rapid Cool or Freeze which cools quickly to preserve the freshness of food.



Vegetable Crisper

Designed to store fruit and vegetables. Some require more humidity than others, that is why the humidity controls will help to regulate the amount of moisture in the crisper.



Multi Airflow System

With 6 different temperature points in the fridge, this technology efficiently cools all food, even in hard-to-cool places such as filled door pockets.

100	

Large Bottle Pockets

The smart big bottle door pocket is designed for convenient storage and retrieval of large and small bottles.



Large Capacity

The French Door design delivers a wide internal space, perfect for large platters and maximising storage capacity.



4.0 Star Energy Rating

The L4 Glass Series features a 4.0 Star Energy Rating which will assist in reducing power consumption costs over time.

Providing more usable space for items such as bulky groceries and platters.





Refer to page 24*1

CGX Glass Series



The CGX Glass Series bottom mount fridge is the ultimate in innovation with its unique 3 door design and glass front door. It is designed with a reduced width, perfect for smaller fridge cavity space, and features a vegetable drawer, an automatic ice maker, a supercool chilling case, and a convenient freezer drawer.



Glacier White

MR-CGX450ER FEATURES

- » Small Item Pocket
- » Tempered Glass Shelf
- » Fruit & Vegetable Drawer
- » Freezer Drawer
- » Adjustable Feet
- » 4.0 Star Energy Rating
- » R600a Refrigerant

- - » Inverter Technology
 - » Glass Door Finish
 - » Automatic Ice Maker
 - » Door Alarm
 - » VitaLED
 - » Egg Case



MR-CGX450ER

450 Litres

Dimensions

MR-CGX450ER

H 1798 x W 699 x D 709mm





MR-CGX450ER-GBK

Vegetable Drawer with VitaLED

Designed to maximise the freshness of produce. The drawer features a higher humidity than the main refrigerator compartment and is ideal for storing and keeping fruit and vegetables crisper and fresher for longer.



Automatic Ice Maker

There is no need for a separate plumbing connection. The removable water tank can be filled with water and the Ice Maker is ready to go!



Supercool Chilling Case

The Supercool chilling function is ideal for storing meat, fish or other perishable food without freezing it. This provides the convenience of food ready to cook without the need to defrost it.



2-Way Flexi Glass Shelf

Make the Tempered Glass shelf deeper or push it in for more space. It is ideal for storing taller items such as a salad or dessert bowl.



Glass Door Finish

Toughened glass front panels present a luxurious, striking finish and are easy to keep clean.



4.0 Star Energy Rating

The number of stars on the energy rating label helps you compare the efficiency of the same volume and similar type.

CX Series



Perfect for apartment living, the CX Series bottom mount fridge is the ultimate in innovation with its unique 3 door design. Featuring a vegetable humidity drawer, automatic ice maker that doesn't require plumbing, a supercool chilling case and convenient freezer drawer. Available in two colours to suit your decor.



Stainless Steel

MR-CX450ER FEATURES

- » Small Item Pocket
- » 2-Way Flexi Glass Shelf
- » Tempered Glass Shelf
- » Fruit & Vegetable Drawer
- » Freezer Drawer
- » Adjustable Feet
- » R600a Refrigerant

- » Inverter Technology
- » 4.0 Star Energy Rating
- » Automatic Ice Maker
- » Door Alarm
- » VitaLED
- » Egg Case

Dimensions

MR-CX450ER H 1798 x W 699 x D 709mm

> MR-CX450ER 450 Litres





MR-CX450ER-BST





Vegetable Drawer with VitaLED

The drawer features higher humidity than the main refrigerator compartment and is ideal for storing and keeping fruit and vegetables crisper and fresher for longer.



Automatic Ice Maker

There is no need for a separate plumbing connection. The removable water tank can be filled with water and the Ice Maker is ready to go!



Supercool Chilling Case

The Supercool Chilling function is ideal for storing meat, fish or other perishable food without freezing it. This provides the convenience of food ready to cook without the need to defrost it.



2-Way Flexi Glass Shelf

Make the Tempered Glass shelf deeper or push it in for more space. It is ideal for storing taller items such as a salad or dessert bowl.



Freezer Drawer

It is roomy enough to fit bulky items such as ice cream tubs, loaves of bread and frozen vegetables.



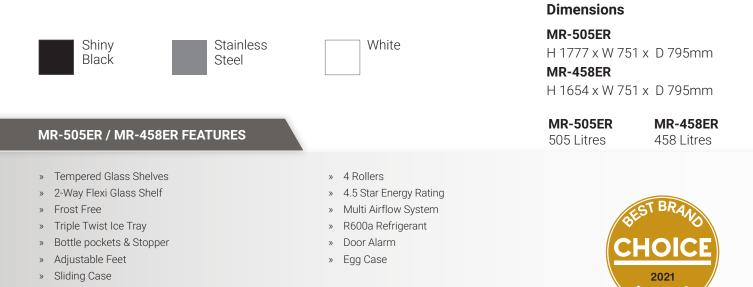
4.0 Star Energy Rating

The number of stars on the energy rating label helps you compare the efficiency of the same volume and similar type.

ER Series



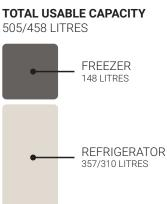
The ER Series now features 4.5 Star Energy Rating and with its sleek integrated handle design gives your kitchen a clean, contemporary look that will complement your decor.



20







MR-458ER-W

MR-505ER-SB



Door Alarm

The refrigerator and freezer compartments have separate door alarms which sound when open for over a minute.



LED Light

The LED light will illuminate your refrigerator while being energy efficient.



Sliding Case

Equipped with a smooth-sliding roller, the Sliding Chilled Case allows for easy access. Great for storing dairy products, fresh fish or meat and chilling drinks.



Tempered Glass Shelves

The Tempered Glass Shelves are easy to clean and built to withstand up to 100 kilograms of weight.



4.5 Star Energy Rating

The new Top Mount ER Series now features a 4.5 star energy rating. The more stars on the energy rating Label, the more energy efficient the fridge is compared with a similar size model.



2-Way Flexi Glass Shelf

Make the Tempered Glass shelf deeper or push it in for more space. It is ideal for storing taller items such as a salad or dessert bowl.

SPECIFICATIONS

	REFRIGERATOR			FRENCH DOOR	L4 Glass Series				
			Series	LX Series	Ϊ				
	MODEL	MR-WX700C	MR-WX470F	MR-LX564ER	MR-LA635ER	MR-LA580ER			
	TOTAL	700	470	564	635	580			
	Refrigerator Compartment	378	230	319	456	401			
Usable Capacity (L)*	Freezer Compartment	118	89	138	179	179			
	Ice Making Compartment	25	23	-	-	-			
	Supercool Freezing Compartment	45	30	-	-	-			
	Vegetable Compartment	134	98	107	-	-			
	Width	800	650	900	950	950			
Dimensions (mm)	Height	1821	1696	1798	1818	1698			
(mm)	Depth	738	699	735	769	769			
	Depth with Leg Cover	748	709	735	769	769			
	Тор	50	25	100	100	100			
Clearance	Left	5	5	30	30	30			
Dimensions (mm)	Right	5	5	30	30	30			
	Back		-	50	60	60			
Energy Efficiency			1	1					
Energy Star Rating*		4.0	4.0	4.0	4.0	4.0			
Energy Consumption	(kWh/year)*	425	340	385	441	423			
Inverter Compressor		•	•	•	•	•			
Refrigerant Type		R600a	R600a	R600a	R600a	R600a			
Door Finish			1	1	1	I			
		ARGENT SILVER	ARGENT SILVER	ARGENT SILVER	ARGENT SILVER	ARGENT SILVER			
Colour		DARK MAHOGANY	-	BRILLIANT BLACK	BRILLIANT BLACK	BRILLIANT BLACK			
Coloui		DIAMOND WHITE	DIAMOND WHITE	GLACIER WHITE	GLACIER WHITE	GLACIER WHITE			
Glass Door Finish		•	•	·	·	·			
Refrigerator			1	1	1	I			
Cooling System									
Wide Chilled Case (Up	oper Case)	•	•	•	-	-			
Supercool Chilling Cas	se / Chilled Case (Lower Case)	•	•	•	-	-			
Vegetable Case with \	/itaLED		-	-	•	•			
Vegetable Case with H	Humidity Control		-	-	•	•			
Tempered Glass Shelv	/es	•	•	•	•	•			
Separable Shelf (Midd	lle Shelf)		-	-	-	-			
Two-Way Flexi Shelf (Middle Shelf)	•	•	-	-	-			
Utility Case			-	-	2	2			
Water Tank Capacity f	or Auto Ice Maker (L)	1.2	1.2	1.1	1.0	1.0			
Bottle Pocket (Large)		1	1	2	1	1.0			
Bottle Pocket (Small)		1	1	-	1	1			
Adjustable Pocket (La		2	2	2	1	-			
Adjustable Pocket (Sr		2	2	2	1	1			
Egg Tray		1	1	1	-	-			
Egg Shelf		1	1	-	1	1			
LED Light			•	•	•	•			
Door Alarm		•	•	•	•	•			
		•		•					

Standard feature
 *Tested in accordance with AS/NZS IEC 62552-3 Standard



*1. WARRANTY:

Mitsubishi Electric Inverter Refrigerators are backed by a comprehensive 5 year parts and labour warranty and a 10 year parts warranty on the Inverter compressor.

Our goods come with guarantees that cannot be excluded under the Australian Consumer Law. You are entitled to a replacement or refund for a major failure and compensation for any other reasonably foreseeable loss or damage. You are also entitled to have the goods repaired or replaced if the goods fail to be of acceptable quality and the failure does not amount to a major failure.

SPECIFICATIONS

REFRIGERATOR		Series	FRENCH DOOR LX Series		s Series		
MODEL	MR-WX700C	MR-WX470F	MR-LX564ER	MR-LA635ER	MR-LA580ER		
Vegetable Compartment		<u> </u>	1	<u> </u>			
Humidity Control		•	-	-	-		
VitaLED		•	•	-	-		
Vegetable Case (Upper)	1	1	1	-	-		
Vegetable Case (Lower)	1	1	1	-	-		
Clean Tray	1	-	-	-	-		
Door Alarm	•	•	-	-	-		
Freezer Compartment		` 					
Freezer Case (Upper)	1	1	1	-	-		
Freezer Case (Lower)	1	1	1	-	-		
Freezer Case (Small)	-	-	-	2	2		
Freezer Case (Medium)	-	-	-	1	1		
Freezer Case (Large)	-	-	-	1	1		
Door Alarm		•	•	•	•		
Supercool Freezing Compartment							
Supercool Freezing		•	-	-	-		
Soft Freezing		•	-	-	-		
Hot Freezing		•	-	-	-		
Aluminium Tray		•	-	-	-		
Door Alarm		•	-	-	-		
Ice Compartment							
Automatic Ice Maker (Non-Plumbed)	•	•	•	•	•		
Completely Washable Water Supply Parts		•	-	•	•		
Quick Ice Making Mode (min)	75	85	-	-	-		
Triple Twist Ice Tray	-	-	-	-	-		
Door Alarm		•	-	-	-		
Others							
Smart Cube VIP (Vacuum Insulation Panel)		•	-	-	-		
Rapid Cooling		•	•	•	•		
Energy Saving Mode		•	•	•	•		
Number of Sensors	16	16	9	9	9		

Standard feature



MR-WX700C-BR

MR-WX470F-W

MR-LX564ER-GSL

MR-LA635ER-GBK

MR-LA580ER-GWH

Refrigerators are for illustration purposes only.

SPECIFICATIONS

TOTAL 450 450 505 Usable Capacity (L)* Refrigerator Compartment 253 253 357 Preczer 107 107 148 107 Vegetable Compartment 90 90 - 107 Vegetable Compartment 90 90 - 107 Participation 107 107 148 107 Participation 90 90 - 107 107 Participation 90 90 - 107 107 107 Participation 1798 1798 1777 107 107 107 107 107 Peth with Leg Cover 709 709 795 100 <th>R-458ER 458 310 148 - 751 1654 795 795 795 795 20 20 20 20 20 20 20 20 20 20</th>	R-458ER 458 310 148 - 751 1654 795 795 795 795 20 20 20 20 20 20 20 20 20 20						
TOTAL 450 450 505 Usable Capacity (L)* Refrigerator Compartment 253 253 357 Visable Capacity (L)* Refrigerator Compartment 107 107 148 Visable Capacity (L)* Width 699 90 - Visable Capacity (L)* Width 699 699 751 - Dimensions (mm) Height 1798 1798 1777 - Depth 709 709 795 - - Clearance Dimensions (mm) Left 20 20 20 - Right 20 20 20 - - Back 50 50 50 - - Energy Efficiency 4.0 4.0 4.5 - - Energy Consumption (kWh/year)* 332 332 345 - Inverter Compressor · · · - - Colour GLACIER WHITE WHITE WHITE <th>458 310 148 751 1654 795 795 795 795 795 795 700 20 20 20 20 50 20 30 20 20 30 20 20 20 20 20 20 20 20 20 20 20 20 20</th>	458 310 148 751 1654 795 795 795 795 795 795 700 20 20 20 20 50 20 30 20 20 30 20 20 20 20 20 20 20 20 20 20 20 20 20						
Refrigerator Compartment 253 253 357 Usable Capacity (L)* Refrigerator Freezer Compartment 107 107 148 Vegetable Compartment 90 90 . . Midth 699 699 751 . Height 1798 1798 1777 . Depth 709 709 795 . Clearance Dimensions (mm) Top 100 100 100 . Right 20 20 20 20 . . Back 50 50 50 . . . Energy Efficiency 4.0 4.0 4.0 4.5 . . Energy Consumption (kWh/year)* 332 332 345 . . Refrigerant Type R600a R600a R600a R600a R600a . . Colour . . STAINLESS STEEL STAINLESS STEEL STAINLESS . .	310 148 751 1654 795 795 795 100 20 20 20 20 30 4.5 330 • R600a WHITE ILESS STEEL NY BLACK						
Usable Capacity (L)* Compartment Freezer Gompartment 253 253 357 Usable Capacity (L)* Freezer Freezer Compartment 107 107 148 Vegetable Compartment 90 90 - - Vegetable Compartment 90 90 - - Midth 699 699 751 - Peth 709 709 795 - Depth 709 709 795 - Clearance Dimensions (mm) Top 100 100 100 - Right 20 20 20 - - - Back 50 50 50 - - - Energy Efficiency 4.0 4.0 4.5 - - - Energy Star Rating* 4.0 4.0 4.0 4.0 - - - Colour - R600a R600a R600a R600a R600a F -	148 - 751 1654 795 795 795 100 20 20 20 50 4.5 330 • R600a WHITE ILESS STEEL NY BLACK						
Compartment Vegetable Compartment 107 107 148 Width 90 90 . Midth 699 699 751 . Height 1798 1798 1777 . Depth 709 709 795 . Depth 709 709 795 . Left 20 20 20 . Right 20 20 20 . Back 50 50 50 . Energy Efficiency 4.0 4.0 4.5 . Energy Consumption (kWh/year)* 332 332 345 . Inverter Compressor · · . . . Colour · GLACIER WHITE · WHITE . . Colour · · STAINLESS STEEL STAINLESS STEEL STAINLESS STEIL STAINLESS STEIL STAINLESS STEIL STAINLESS Door Opening · <	- 751 1654 795 795 100 20 20 50 4.5 330 • R600a WHITE ILESS STEEL NY BLACK						
Compartment 90 90 1 1 Midth 699 699 751 1 Height 1798 1798 1777 1 Depth 709 709 795 1 Depth 709 709 795 1 Clearance Top 100 100 100 1 Right 20 20 20 20 1 Back 50 50 50 50 1 Energy Efficiency 4.0 4.0 4.5 1 Energy Star Rating* 4.0 4.0 4.5 1 Inverter Compressor 1 1 1 1 Refrigerant Type R600a R600a R600a 6 6 Door Finish I 1 1 1 1 Colour GLACIER WHITE 1 WHITE 1 1 Door Opening I STAINLESS STEEL STAINLESS STEEL	1654 795 795 20 20 50 4.5 330 • R600a WHITE ILESS STEEL NY BLACK -						
Width669966997511Height1798179817771Depth7097097951Depth with Leg Cover7097097951Top1001001001001Left20202011Back50505011Energy Efficiency4.04.04.511Energy Star Rating*4.04.04.511Inverter Compressor33233234511Door Finish555555ColourEffigerant TypeGLACIER WHITENHITENHITENColour555555Door Finish555555ColourEffigerant TypeRGLACIER WHITESTAINLESS STEELSTAINLESS STEEL5Door OpeningRightRightRightSHINY BLACKSHINYColourRightRightRightSHINY BLACKSHINYBas Front DoorRightRightRightRightSHINYRefrigerator CompativetRightRightRightRightRight	1654 795 795 20 20 50 4.5 330 • R600a WHITE ILESS STEEL NY BLACK -						
Dimensions (mm) Note of the set of th	795 795 100 20 50 4.5 330 • R600a WHITE ILESS STEEL NY BLACK						
Depth 7.09 7.09 7.95 7.09 Depth with Leg Cover 709 709 709 795 709 Clearance Dimensions (mm) Left 20 20 20 20 20 Back 50 50 50 50 50 50 Energy Efficiency U Energy Star Rating* 4.0 4.0 4.5 50 50 50 Energy Consumption (kWh/year)* 332 332 345 50 60 Inverter Compressor R600a	795 100 20 20 50 4.5 330 • R600a WHITE ILESS STEEL NY BLACK -						
Cover 709 709 709 793 Top 100 <th>100 20 20 50 4.5 330 • R600a WHITE ILESS STEEL NY BLACK -</th>	100 20 20 50 4.5 330 • R600a WHITE ILESS STEEL NY BLACK -						
Top 100 100 100 100 100 Left 20 20 20 20 20 Right 20 20 20 20 20 Back 50 50 50 50 50 Energy Efficiency $=$	20 20 50 4.5 330 • R600a WHITE ILESS STEEL NY BLACK						
Left 20 20 20 Right 20 20 20 20 Back 50 50 50 50 Energy Efficiency U Energy Star Rating* 4.0 4.0 4.5 Energy Consumption (KWh/year)* 332 332 345 0 Inverter Compressor R600a	20 50 4.5 330 • R600a WHITE ILESS STEEL NY BLACK						
Bight 20 20 20 20 Back 50 50 50 50 Energy Efficiency $$	50 4.5 330 • R600a WHITE ILESS STEEL NY BLACK						
Energy Efficiency 4.0 4.0 4.5 Energy Star Rating* 4.0 4.0 4.5 Energy Consumption (kWh/year)* 332 332 345 Inverter Compressor 0. . . Refrigerant Type R600a R600a R600a R600a Door Finish	4.5 330 R600a WHITE ILESS STEEL NY BLACK -						
Energy Star Rating* 4.0 4.0 4.5 Investigation 4.0 4.0 4.5 4.0 4.0 4.5 4.0 4.0 4.5 4.0 4.0 4.5 4.0 4.0 4.5 4.0 4.0 4.5 4.0 4.0 4.5 4.0 4.0 4.5 4.0 4.5 4.0 4.5 4.0 4.5 4.0 4.5 4.0 4.5 4.0 4.5 4.0 4.5 4.0 4.5 4.0 4.5 4.0 4.5 4.0 4.5 4.0 4.0 4.5 4.0 4.0 4.5 4.0 4.	330 • R600a WHITE ILESS STEEL NY BLACK -						
Energy Consumption (kWh/year)* 332 332 345 Inverter Compressor · · · Refrigerant Type R600a R600a R600a Door Finish	330 • R600a WHITE ILESS STEEL NY BLACK -						
Inverter Compressor · · · Refrigerant Type R600a R600a R600a R600a Door Finish	• R600a WHITE ILESS STEEL NY BLACK						
Refrigerant Type R600a R600a R600a R600a R600a Door Finish	R600a WHITE ILESS STEEL NY BLACK -						
Door Finish GLACIER WHITE - WHITE V Colour GLACIER WHITE - WHITE V - STAINLESS STEEL STAINLESS STEEL STAINLESS STEEL STAINLESS STEEL STAINLESS STEEL STAINLESS BRILLIANT BLACK - SHINY BLACK	WHITE ILESS STEEL NY BLACK -						
GLACIER WHITE - WHITE W Colour GLACIER WHITE - WHITE W Colour STAINLESS STEEL STAINLESS STEEL STAINLESS STEEL STAINLESS STEEL STAINLESS STEEL STAINLESS STEEL STAINLESS BRILLIANT BLACK - SHINY BLACK SHINY BLACK SHINY BLACK SHINY Door Opening Right Right Right Right Right Glass Front Door - - - - Refrigerator Compartment - - - -	ILESS STEEL NY BLACK -						
Colour - STAINLESS STEEL	ILESS STEEL NY BLACK -						
BRILLIANT BLACK Constant SHINY BLACK SHINY Door Opening Right	NY BLACK						
BRILLIANT BLACK Constraint SHINY BLACK SHINY BRILLIANT BLACK BLACK STAINLESS	NY BLACK						
Door Opening Right	-						
Glass Front Door • • • Refrigerator Compartment • • •							
Refrigerator Compartment	Right						
	-						
Cooling System MULTI AIRFLOW							
Midel Air Edw	IRFLOW						
Sliding Case 2 2 1	1						
Supercool Chilling Case · · ·	-						
Two-Way Flexi Shelf 1 1 1	1						
Tempered Glass Shelf 3 3 4	3						
Water Tank Capacity for Auto Ice Maker (L) 1.1 1.1	-						
Egg Case 1 1 2	2						
Multi-Free Pocket 2 2 3	2						
Fruit & Vegetable Case 1	1						
VitaLED	-						
LED Light LED Light							
Bottle Pocket 1 1 2	2						
Bottle Stopper 1 1 2	2						
Door Alarm · · ·	•						
Freezer Compartment							
Auto Ice Making · · · ·	-						
Twist Ice Tray 3	3						
1	1						
Freezer Case Lower 1 1 -	-						
Freezer Case Upper & Ice Box 1 1 -	-						
Ice Spoon 1 1 -	-						
Freezer Door Pocket 2	2						
Plastic Shelf 1	1						
Glass Shelf	-						
Door Alarm · · ·	•						
Vegetable Drawer							
Vegetable Case (Upper & Lower) 1 1 -	-						
VitaLED · · ·	-						
Others							
Frost Free · · ·	•						
Deodoriser FILTER							
Castors 4 4 4	4						
Kick Plate · · ·	•						
Adjustable Foot 2 2 2	2						

Standard feature
 *Tested in accordance with AS/NZS IEC 62552-3 Standard

GRID NOTES

												_										
					 				 	 		_				 	 				 	
-																						\neg
-																					 	
-																	 					
					 					 		_									_	
					 				 			_				 	 				 	
												_										
-																					-	_
-																						
																					-	
-																			 			
<u> </u>																	 				 	
-												_										-
]]]]]]		Ī]]
										l				l								



For more information contact www.mitsubishielectric.com.au Call 1300 722 228

Distributed and guaranteed throughout Australia by MITSUBISHI ELECTRIC AUSTRALIA PTY. LTD. (Incorporated in New South Wales) A.B.N. 58 001 215 792



Fridge Finder App Available to download from the App Store



See website for full Terms and Conditions



